2016-17 faculty feedback in curriculum.

Total Number of Faculties: 77/81

I). Faculty Feedback on Curriculum

A). How do you rate OBE based system

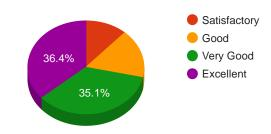
• Unsatisfactory (Votes: 0) (0%)

• Satisfactory (Votes: 9) (12%)

• Good (Votes: 13) (17%)

• Very Good (Votes: 27) (35%)

• Excellent (Votes: 28) (36%)



B). Course Objectives of the syllabi are well defined and clear to Teachers and Students

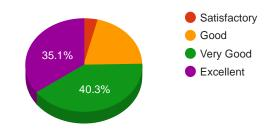
• Unsatisfactory (Votes: 0) (0%)

• Satisfactory (Votes: 3) (4%)

• Good (Votes: 16) (21%)

• Very Good (Votes: 31) (40%)

• Excellent (Votes: 27) (35%)



C). Course content is followed by corresponding reference materials

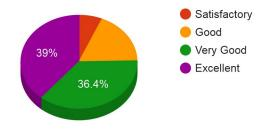
• Unsatisfactory (Votes: 0) (0%)

• Satisfactory (Votes: 5) (6%)

• Good (Votes: 14) (18%)

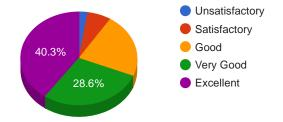
• Very Good (Votes: 28) (36%)

• Excellent (Votes: 30) (39%)



D). The course/syllabus has good balance between theory and application

Unsatisfactory (Votes: 2) (3%)
Satisfactory (Votes: 5) (6%)
Good (Votes: 17) (22%)
Very Good (Votes: 22) (29%)
Excellent (Votes: 31) (40%)



E). The course/program of studies carries sufficient number of optional papers.

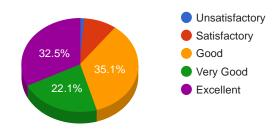
• Unsatisfactory (Votes: 1) (1%)

• Satisfactory (Votes: 7) (9%)

• Good (Votes: 27) (35%)

Very Good (Votes: 17) (22%)

• Excellent (Votes: 25) (32%)



F). Do you have the freedom to adopt new techniques/strategies of Teaching such as seminar presentations?

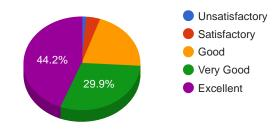
• Unsatisfactory (Votes: 1) (1%)

• Satisfactory (Votes: 3) (4%)

• Good (Votes: 16) (21%)

• Very Good (Votes: 23) (30%)

• Excellent (Votes: 34) (44%)



G). Does the institute provide adequate and smooth support for projects and research facilities?

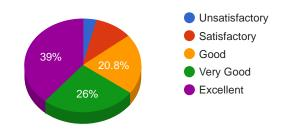
• Unsatisfactory (Votes: 3) (4%)

• Satisfactory (Votes: 8) (10%)

• Good (Votes: 16) (21%)

• Very Good (Votes: 20) (26%)

• Excellent (Votes: 30) (39%)



H). Do you have the freedom to adopt/adapt new techniques/ strategies of testing and assessment of students

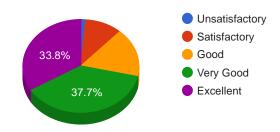
• Unsatisfactory (Votes: 1) (1%)

• Satisfactory (Votes: 8) (10%)

• Good (Votes: 13) (17%)

• Very Good (Votes: 29) (38%)

• Excellent (Votes: 26) (34%)



I). The environment in the department is conducive to teaching and research

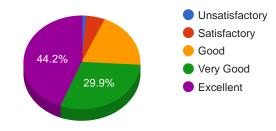
• Unsatisfactory (Votes: 1) (1%)

• Satisfactory (Votes: 4) (5%)

• Good (Votes: 15) (19%)

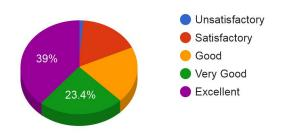
• Very Good (Votes: 23) (30%)

• Excellent (Votes: 34) (44%)



J). Provisions for professional development are non-discriminatory and fair.

Unsatisfactory (Votes: 1) (1%)
Satisfactory (Votes: 13) (17%)
Good (Votes: 15) (19%)
Very Good (Votes: 18) (23%)
Excellent (Votes: 30) (39%)



K). Suggestions for improvement

Stats cannot be provided for subjective responses. If you click on Detailed Stats you will be shown the list of answers that user's have provided.