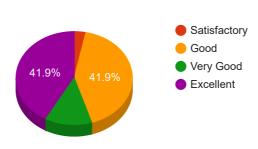
## 2021-22 - B.Tech - CS - IV Year - II Semester - A - - Student Feedback on Curriculum.

Total Number of Students : 31/80

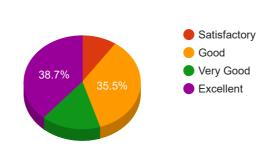
## I). Student Feedback on Curriculum- Exit Survey

- A). Depth of Curriculum including Project Work
  - Unsatisfactory (Votes: 0) (0%)
  - Satisfactory (Votes: 1) (3%)
  - Good (Votes: 13) (42%)
  - Very Good (Votes: 4) (13%)
  - Excellent (Votes: 13) (42%)



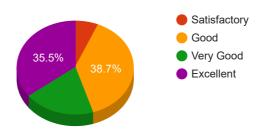
B). Extent of coverage of course and allotted time for the course (Theory&Practical)

- Unsatisfactory (Votes: 0) (0%)
- Satisfactory (Votes: 3) (10%)
- Good (Votes: 11) (35%)
- Very Good (Votes: 5) (16%)
- Excellent (Votes: 12) (39%)

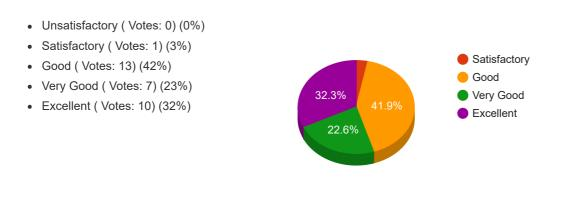


## C). Learning value in terms of applications/knowledge.

- Unsatisfactory (Votes: 0) (0%)
- Satisfactory (Votes: 2) (6%)
- Good (Votes: 12) (39%)
- Very Good (Votes: 6) (19%)
- Excellent (Votes: 11) (35%)

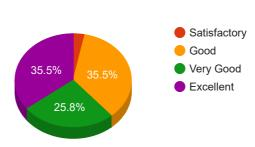


D). Text books are available in the market and map the syllabus completely.



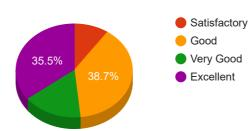
E). Adequacy of library resources towards learning of courses.

- Unsatisfactory (Votes: 0) (0%)
- Satisfactory (Votes: 1) (3%)
- Good (Votes: 11) (35%)
- Very Good ( Votes: 8) (26%)
- Excellent ( Votes: 11) (35%)

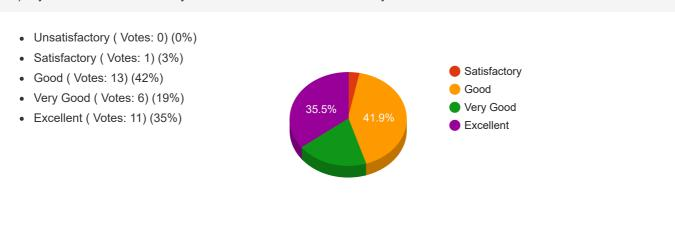


F). The electives offered are relevant to the specialization streams and to the technological advancements.

- Unsatisfactory (Votes: 0) (0%)
- Satisfactory (Votes: 3) (10%)
- Good (Votes: 12) (39%)
- Very Good (Votes: 5) (16%)
- Excellent (Votes: 11) (35%)

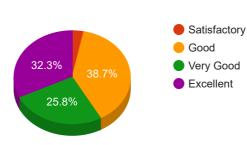


G). Syllabus contain necessary technical skills to face the industry needs



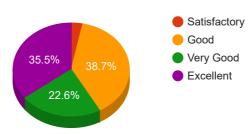
**H**). The laboratory experiments enhanced my understanding of concepts and enabled me to relate theory to practice (Experiential Learning)

- Unsatisfactory (Votes: 0) (0%)
- Satisfactory (Votes: 1) (3%)
- Good (Votes: 12) (39%)
- Very Good ( Votes: 8) (26%)
- Excellent (Votes: 10) (32%)



## I). The method of internal assessment was reasonable

- Unsatisfactory (Votes: 0) (0%)
- Satisfactory (Votes: 1) (3%)
- Good (Votes: 12) (39%)
- Very Good (Votes: 7) (23%)
- Excellent (Votes: 11) (35%)



J). Suggestions for improvement

Stats cannot be provided for subjective responses. If you click on Detailed Stats you will be shown the list of answers that user's have provided.