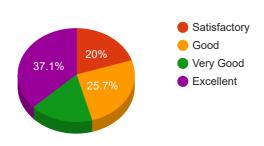
2021-22 - B.Tech - EEE - IV Year - II Semester - A - - Student Feedback on Curriculum.

Total Number of Students : 35/80

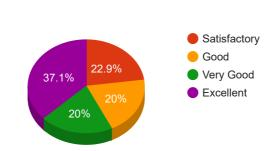
I). Student Feedback on Curriculum- Exit Survey

- A). Depth of Curriculum including Project Work
 - Unsatisfactory (Votes: 0) (0%)
 - Satisfactory (Votes: 7) (20%)
 - Good (Votes: 9) (26%)
 - Very Good (Votes: 6) (17%)
 - Excellent (Votes: 13) (37%)



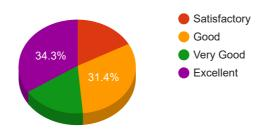
B). Extent of coverage of course and allotted time for the course (Theory&Practical)

- Unsatisfactory (Votes: 0) (0%)
- Satisfactory (Votes: 8) (23%)
- Good (Votes: 7) (20%)
- Very Good (Votes: 7) (20%)
- Excellent (Votes: 13) (37%)

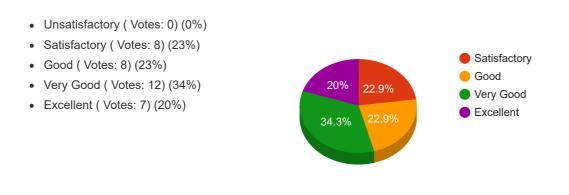


C). Learning value in terms of applications/knowledge.

- Unsatisfactory (Votes: 0) (0%)
- Satisfactory (Votes: 6) (17%)
- Good (Votes: 11) (31%)
- Very Good (Votes: 6) (17%)
- Excellent (Votes: 12) (34%)

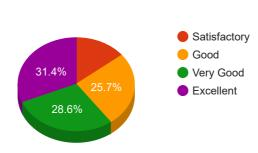


D). Text books are available in the market and map the syllabus completely.



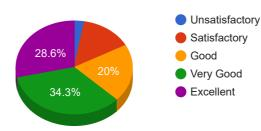
E). Adequacy of library resources towards learning of courses.

- Unsatisfactory (Votes: 0) (0%)
- Satisfactory (Votes: 5) (14%)
- Good (Votes: 9) (26%)
- Very Good (Votes: 10) (29%)
- Excellent (Votes: 11) (31%)

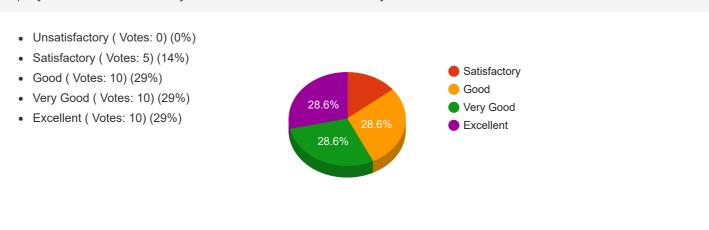


F). The electives offered are relevant to the specialization streams and to the technological advancements.

- Unsatisfactory (Votes: 1) (3%)
- Satisfactory (Votes: 5) (14%)
- Good (Votes: 7) (20%)
- Very Good (Votes: 12) (34%)
- Excellent (Votes: 10) (29%)

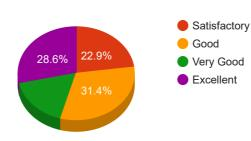


G). Syllabus contain necessary technical skills to face the industry needs



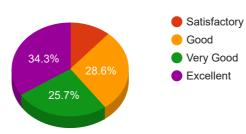
H). The laboratory experiments enhanced my understanding of concepts and enabled me to relate theory to practice (Experiential Learning)

- Unsatisfactory (Votes: 0) (0%)
- Satisfactory (Votes: 8) (23%)
- Good (Votes: 11) (31%)
- Very Good (Votes: 6) (17%)
- Excellent (Votes: 10) (29%)



I). The method of internal assessment was reasonable

- Unsatisfactory (Votes: 0) (0%)
- Satisfactory (Votes: 4) (11%)
- Good (Votes: 10) (29%)
- Very Good (Votes: 9) (26%)
- Excellent (Votes: 12) (34%)



J). Suggestions for improvement

Stats cannot be provided for subjective responses. If you click on Detailed Stats you will be shown the list of answers that user's have provided.