2021-22 - B.Tech - ME - IV Year - II Semester - A - - Student Feedback on Curriculum.

Total Number of Students: 32/80

I). Student Feedback on Curriculum- Exit Survey

A). Depth of Curriculum including Project Work

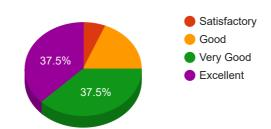
• Unsatisfactory (Votes: 0) (0%)

• Satisfactory (Votes: 2) (6%)

• Good (Votes: 6) (19%)

• Very Good (Votes: 12) (38%)

• Excellent (Votes: 12) (38%)



B). Extent of coverage of course and allotted time for the course (Theory&Practical)

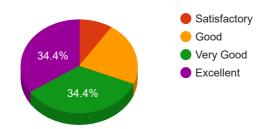
• Unsatisfactory (Votes: 0) (0%)

• Satisfactory (Votes: 3) (9%)

• Good (Votes: 7) (22%)

• Very Good (Votes: 11) (34%)

• Excellent (Votes: 11) (34%)



C). Learning value in terms of applications/knowledge.

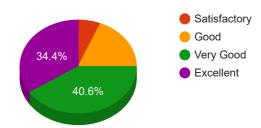
• Unsatisfactory (Votes: 0) (0%)

• Satisfactory (Votes: 2) (6%)

• Good (Votes: 6) (19%)

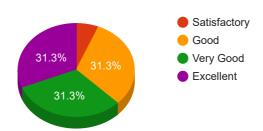
• Very Good (Votes: 13) (41%)

• Excellent (Votes: 11) (34%)



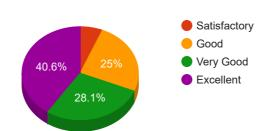
D). Text books are available in the market and map the syllabus completely.

Unsatisfactory (Votes: 0) (0%)
Satisfactory (Votes: 2) (6%)
Good (Votes: 10) (31%)
Very Good (Votes: 10) (31%)
Excellent (Votes: 10) (31%)



E). Adequacy of library resources towards learning of courses.

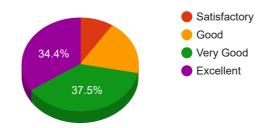
Unsatisfactory (Votes: 0) (0%)
Satisfactory (Votes: 2) (6%)
Good (Votes: 8) (25%)
Very Good (Votes: 9) (28%)
Excellent (Votes: 13) (41%)



F). The electives offered are relevant to the specialization streams and to the technological advancements.

Unsatisfactory (Votes: 0) (0%)Satisfactory (Votes: 3) (9%)Good (Votes: 6) (19%)Very Good (Votes: 12) (38%)

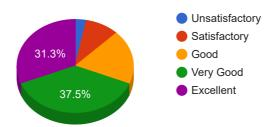
• Excellent (Votes: 11) (34%)



G). Syllabus contain necessary technical skills to face the industry needs

Unsatisfactory (Votes: 1) (3%)Satisfactory (Votes: 3) (9%)Good (Votes: 6) (19%)

Very Good (Votes: 12) (38%)Excellent (Votes: 10) (31%)



H). The laboratory experiments enhanced my understanding of concepts and enabled me to relate theory to practice (Experiential Learning)

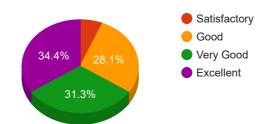
• Unsatisfactory (Votes: 0) (0%)

• Satisfactory (Votes: 2) (6%)

• Good (Votes: 9) (28%)

• Very Good (Votes: 10) (31%)

• Excellent (Votes: 11) (34%)



I). The method of internal assessment was reasonable

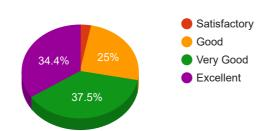
• Unsatisfactory (Votes: 0) (0%)

• Satisfactory (Votes: 1) (3%)

• Good (Votes: 8) (25%)

• Very Good (Votes: 12) (38%)

• Excellent (Votes: 11) (34%)



J). Suggestions for improvement

Stats cannot be provided for subjective responses. If you click on Detailed Stats you will be shown the list of answers that user's have provided.