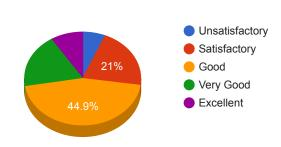
Student Feedback ON Curriculum- EXIT Survey.

Total Number of Students : 1178/2200

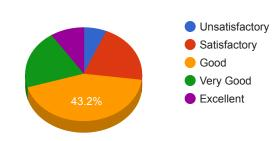
I). Student Feedback on Curriculum- Exit Survey

- A). Depth of Curriculum including Project Work
 - Unsatisfactory (Votes: 75) (6%)
 - Satisfactory (Votes: 247) (21%)
 - Good (Votes: 529) (45%)
 - Very Good (Votes: 220) (19%)
 - Excellent (Votes: 107) (9%)



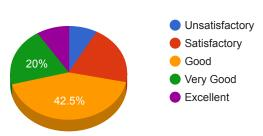
B). Extent of coverage of course and allotted time for the course (Theory&Practical)

- Unsatisfactory (Votes: 76) (6%)
- Satisfactory (Votes: 243) (21%)
- Good (Votes: 509) (43%)
- Very Good (Votes: 239) (20%)
- Excellent (Votes: 111) (9%)

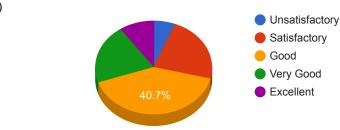


C). Learning value in terms of applications/knowledge.

- Unsatisfactory (Votes: 95) (8%)
- Satisfactory (Votes: 239) (20%)
- Good (Votes: 501) (43%)
- Very Good (Votes: 236) (20%)
- Excellent (Votes: 107) (9%)

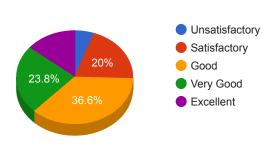


- D). Text books are available in the market and map the syllabus completely.
 - Unsatisfactory (Votes: 72) (6%)
 - Satisfactory (Votes: 269) (23%)
 - Good (Votes: 480) (41%)
 - Very Good (Votes: 242) (21%)
 - Excellent (Votes: 115) (10%)



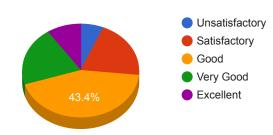
E). Adequacy of library resources towards learning of courses.

- Unsatisfactory (Votes: 64) (5%)
- Satisfactory (Votes: 236) (20%)
- Good (Votes: 431) (37%)
- Very Good (Votes: 280) (24%)
- Excellent (Votes: 167) (14%)

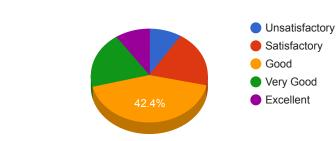


F). The electives offered are relevant to the specialization streams and to the technological advancements.

- Unsatisfactory (Votes: 76) (6%)
- Satisfactory (Votes: 238) (20%)
- Good (Votes: 511) (43%)
- Very Good (Votes: 240) (20%)
- Excellent (Votes: 113) (10%)

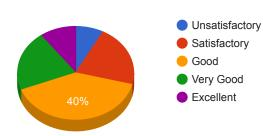


- G). Syllabus contain necessary technical skills to face the industry needs
 - Unsatisfactory (Votes: 107) (9%)
 - Satisfactory (Votes: 229) (19%)
 - Good (Votes: 500) (42%)
 - Very Good (Votes: 228) (19%)
 - Excellent (Votes: 114) (10%)



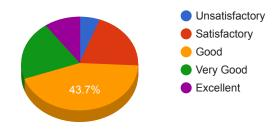
H). The laboratory experiments enhanced my understanding of concepts and enabled me to relate theory to practice (Experiential Learning)

- Unsatisfactory (Votes: 92) (8%)
- Satisfactory (Votes: 250) (21%)
- Good (Votes: 471) (40%)
- Very Good (Votes: 245) (21%)
- Excellent (Votes: 120) (10%)



I). The method of internal assessment was reasonable

- Unsatisfactory (Votes: 67) (6%)
- Satisfactory (Votes: 237) (20%)
- Good (Votes: 515) (44%)
- Very Good (Votes: 241) (20%)
- Excellent (Votes: 118) (10%)



 $\boldsymbol{\mathsf{J}}).$ Suggestions for improvement

Stats cannot be provided for subjective responses. If you click on Detailed Stats you will be shown the list of answers that user's have provided.